# RTB Quarterly Data Bulletin Q2 2023



The Residential Tenancies Board (RTB) helps promote a better understanding of the rental sector through data and insights.

#### The RTB Research and Data Hub

is an interactive tool which provides the public with easy access to information on the rental sector in Ireland collected by the RTB (www.rtb.ie/data-hub).

#### The Research and Statistics webpage

contains RTB statistics on the rental sector in Ireland and research publications by the RTB, such as the Quarterly Rent Index and the RTB Rental Sector Survey (www.rtb.ie/research).



## RTB Rent Index, Q2 2023

The Rent Index is based on rents as reported by landlords. Q2 2023 RTB Rent Index report includes, for the first-time, information on rent levels in existing tenancies, as well as new tenancies. Nationally, the standardised average rent in Q2 2023 was lower for existing tenancies than for new tenancies that began in the same time period: a difference of €242 per month. €1,332 vs €1,574.

Figure 1 presents the Standardised Average Rent for new and existing tenancies in Q2 2023, by counties.

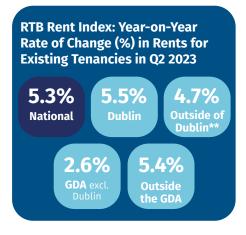
Figure 2 lays out the National and regional standardised average rent for new and existing tenancies.

For further information, the report, infographics and data on the Q2 2023 Rent Index, such as the standardised average rent in new tenancies at the local authority, local electoral area and county level, see the RTB Data Hub **here**.

Figure 1 - RTB Rent Index Standardised Average Rent



**RTB Rent Index: Year-on-Year** 



The Residential Tenancies Board (RTB) is a public body set up to support and develop a well-functioning rental housing sector. The RTB's remit extends to the private rental, Approved Housing Bodies (AHB), Cost Rental, and Student Specific Accommodation (SSA) sectors. The RTB's role is to regulate the rental sector, provide information and research to inform policy, maintain a national register of tenancies, resolve disputes between tenants and landlords, initiate an investigation into Improper Conduct by a landlord, and provide information to the public to ensure tenancies run smoothly and no issues arise. For more information please see www.rtb.ie.



for New and Existing Tenancies by County, Q2 2023

Carlow

61,193.30

6933.68

Rate of Change (%) in Rents for New Tenancies in Q2 2023

11.6%
National

10.0%
Dublin

11.7%
Outside of Dublin\*\*

11.5%
GDA excl.
Dublin

11.0%
Outside the GDA

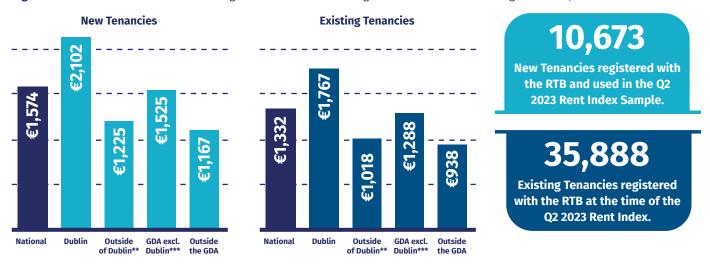
<sup>\*</sup> The RTB uses the standardised average rent, which is a mix adjusted rent that takes account of the changing mix of properties in an area.

<sup>\*\*</sup> The area Outside of Dublin takes into account every tenancy that is not in County Dublin. This area is also referred to as 'Non-Dublin'.

<sup>\*\*\*</sup> GDA - Greater Dublin Area. For comparison purposes, Dublin is excluded from the GDA region in the RTB Rent Index and so the GDA refers to the surrounding counties of Meath, Kildare, and Wicklow.

### RTB Rent Index, Q2 2023 cont.

Figure 2 - RTB Rent Index: National and Regional Standardised Average Rents for New and Existing Tenancies, Q2 2023



## **RTB Tenancy Registrations**

### This data is based on information included in tenancy registrations submitted to the RTB.

Figure 4 shows, at the end of 2022 there were estimated to be 246,453 private rented tenancies registered with the RTB. In 2022, due to a transfer to a new platform which hosts the Register and legislative change relating to the length of Part 4 tenancies<sup>1</sup>, it was necessary to produce an estimate for the number of tenancies in the sector. Further information is available on the **RTB Research and Data Hub** on the reasons why an estimation was required and the methodology adopted.

At the end of 2022, there were 38,756 Approved Housing Body (AHB) tenancies and 23,577 Student Specific Accommodation (SSA) tenancies registered with the RTB (see Table 1).

AHBs have been under the RTB's remit since April 2016 and SSA since 2019. For further data on tenancy registrations see the RTB Research and Data Hub **here**.

**Table 1 –** Private, Approved Housing Body (AHB), Student Specific Accommodation (SSA), and Total Tenancies Registered with the RTB at Year End (point in time<sup>^</sup>), 2017 - 2022

Tenancies Registered with the RTB	2017	2018	2019	2020	2021 Estimate	2022
Private Rented	313,002	307,348	303,023	297,837	276,223^^	246,453
АНВ	26,445	29,542	32,662	34,169	38,255^^^	38,756
SSA	-	-	28,414	10,691	21,681	23,577
Total (AHB, Private & SSA)	339,447	336,890	364,099	342,697	336,159^^^	308,786

<sup>^</sup>Tenancy registration data is point in time, taken at the end of year, from the RTB Register and is based on the number of tenancies that have registered and paid.

<sup>^^</sup>The registration figure is an estimation and has been developed using existing RTB data available to identify the estimated number of tenancies that would have been removed or renewed on the RTB Register in 2021, had the changes to the length of Part 4 tenancies not been introduced. Further information is available on the RTB Research and Data Hub on the reasons why an estimation was required, and the methodology adopted.

<sup>^^^</sup>Due to changes to the platform which hosts the RTB Register in November 2021, this figure has been derived from data sourced from both platforms.

<sup>^^^</sup>As outlined above, the 2021 figures are estimated.

## **RTB Tenancy Registrations cont.**

Figure 3 - Number of Private Rented Tenancies Registered with the RTB at Year End (point in time^), 2005 - 2022



<sup>^</sup>Tenancy registration data is point in time, taken at the end of year, from the RTB Register and is based on the number of tenancies that have registered and paid.

## **RTB Dispute Resolution Service Statistics**

### Who Lodged Dispute Applications in Q2 2023?

Figure 4, shows the breakdown of applications made to the Dispute Resolution Service<sup>2</sup> by applicant type.

Of the 2,686 dispute resolution applications received by the RTB in Q2 2023, the majority were submitted by tenants (51%). Landlords submitted 46% of the applications in Q2 2023 and 2% were from third parties.

Figure 5 shows trends in the number of dispute resolution applications received and the breakdown of these applications received by case parties, from Q3 2018 to Q2 2023.

For more graphs on the dispute applications the RTB has received see the RTB Research and Data Hub **here**.

The RTB received

2,686

Dispute Resolution
Service applications

in Q2 2023

**Figure 4 –** Breakdown of Applications the RTB Received for Dispute Resolution by Case Parties, Q2 2023



<sup>2</sup> Since 2004, the RTB replaced the courts in dealing with the majority of disputes between landlords and tenants through the Dispute Resolution Service. For more information on the Dispute Resolution Service please visit the RTB website here.

<sup>^^</sup>The 2005 data relates to the Annual Report for the period 01/09/2004 to the 31/12/2005.

<sup>^^^</sup>The registration figure is an estimation and has been developed using existing RTB data available to identify the estimated number of tenancies that would have been removed or renewed on the RTB Register in 2021, had the changes to the length of Part 4 tenancies not been introduced. Further information is available on the RTB Research and Data Hub on the reasons why an estimation was required, and the methodology adopted.

## RTB Dispute Resolution Service Statistics cont.

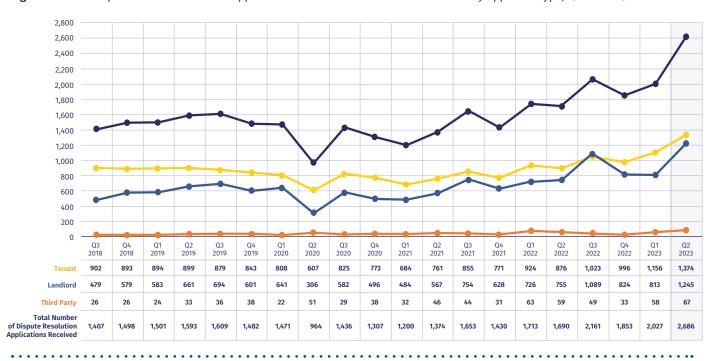
### Reasons for Rental Disputes in Q2 2023°

The top three reasons for dispute listed on Dispute Resolution Service applications received in Q2 2023 were:

- 1. Rent arrears/rent arrears and overholding (26% of cases),
- 2. Validity of Notice of Termination (18% of cases),
- 3. Breach of landlord obligations (16%).

For tables showing the quarterly breakdown of the reasons for dispute listed on dispute resolution applications received see the RTB Research and Statistics webpage **here**.

Figure 5 - Total Dispute Resolution Service Applications the RTB Received and Breakdown by Applicant Type, Q3 2018 - Q2 2023



## Notices of Termination (NoTs) Received by the RTB

The process of collecting this information by the RTB only began in June 2019. Prior to this there was no requirement to do so.<sup>3</sup> From 6 July 2022, new legislation came into effect that requires landlords to send a copy of all NoTs to the RTB on the same day the Notice is served on the tenant. The number of NoTs received from Q2 2019 - Q2 2023 are not comparable to numbers received from Q3 2022 onwards as a result.

The RTB received

5,735

NoTs in
Q2 2023<sup>4</sup>

Based on the NoTs the RTB received in Q2 2023, the most common reason reported by landlords for issuing NoTs was that the landlord intends to sell the property.

It is important to note, NoTs are self-reported by landlords and that the number of NoTs received should not be interpreted as directly correlating to one landlord/tenant/tenancy. For example, one NoT could be received which relates to multiple tenants in one tenancy or separate NoTs could be received for each tenant.

For further information on the NoTs the RTB receives from landlords and data on NoTs received under the previous process from Q2 2019 - Q2 2023 see the RTB Research and Data Hub **here**.

<sup>3</sup> If a landlord or tenant wants to end a tenancy, they must serve a valid written Notice of Termination (NoT). Changes to the legislation introduced new responsibilities in 2019 for landlords. Where a landlord ended a tenancy that lasted more than six months, a copy of the NoT was required to be sent to the RTB within 28 days of the tenancy termination date as listed on the Notice. From 6 July 2022, new legislation came into effect that requires landlords to send a copy of all NoTs to the RTB on the same day the Notice is served on the tenant. The NoT will be deemed invalid if this requirement is not met.



<sup>°</sup>There can be multiple reasons, referred to as dispute types, on each application for dispute resolution, % of cases is based on the number of applications (cases).

## **Thematic Review:**

# Notices of Termination (NoTs) Received by the RTB in Q2 2023

If a landlord or tenant wants to end a tenancy, they must serve a valid written Notice of Termination (NoT).

### **Changes to Legislation**

Changes to the legislation introduced new responsibilities in 2019 for landlords. Where a landlord ended a tenancy that lasted more than six months, a copy of the NoT was required to be sent to the RTB within 28 days of the tenancy termination date as listed on the Notice. From 6 July 2022, new legislation came into effect that requires landlords to send a copy of all NoTs to the RTB on the same day the Notice is served on the tenant. The NoT will be deemed invalid if this requirement is not met. Information on Notices of Termination can be found here.

The number of NoTs received from Q2 2019 - Q2 2022 are not comparable to numbers received from Q3 2022 onwards as a result.

5,735 NoTs were received by the RTB in Q2 2023<sup>5</sup>

### **Reasons for Issuing NoTs**

Of the 5,735 NoTs the RTB received in Q2 2023 the top three reason for landlords issuing a NoT were:

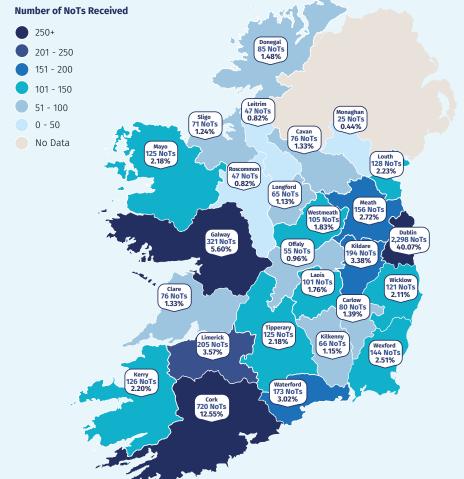
- 1. Landlord intends on selling the rental property (3,633, 63%)
- 2. Breach of tenant obligations (923, 16%)
- 3. Landlord/Landlord's family member intends on moving into property (766, 13%)

### **NoTs Received by County of Rental Address**

Figure 6 shows the breakdown of NoTs the RTB received in Q2 2023 by county of rental address.

To view graphs and download data on the number of NoTs received by the RTB each quarter see the RTB Research and Data Hub **here**.

Figure 6 - Notices of Termination (NoTs) Received\* by the RTB by County of Rental Address, Q2 2023\*\* (5,735)



**Note:** Revisions of the data may occur following data checks.

**Note:** The data presented relates to the NoTs received via the standard and rent arrears

\*NoTs are self-reported by landlords and that the number of NoTs received should not be interpreted as directly correlating to one landlord/tenant/ tenancy. For example, one NoT could be received which relates to multiple tenants in one tenancy or separate NoTs could be received for each tenant.

- A Point in time data at the end of each quarter.
- ^^ Due to rounding, percentages may not add up to 100%.

<sup>5</sup> The data relates to the NoTs received via the standard and rent arrears processes.

<sup>6</sup> For more information on tenant and landlord obligations please visit the RTB website **here**.